

Glass and Partitions



Make a unique design statement with CLARIS Glass and Partition Systems. Designed for a sleek look and engineered for precise, smooth and easy operation, and partition systems help you design spectacular interior spaces. A favorite of leading architects and interior space designers, CLARIS collection is increasingly finding a place in award winning projects, recognized for their bold and contemporary statement.



PIVOT DOORS



HINGE DOORS



SHOWER ENCLOSURES



SLIDING DOORS



WADROBES



GLASS WALL CLADING




OFFICE PARTITIONS



GLASS DESIGNS





# CLARIS SLIDE DOORS

CLARIS SLIDE DOORS allows more efficient space utilization, creates a sense of openness in interior spaces and provides significant energy cost savings.

### **FEATURES**:

### TRACK FLUSH WITH CEILING

No more cracks, which prevent any gap between track and ceiling

### **MINIMUM DOOR GAP**

Only 2mm gap between Track and Door

### **SLIM STRUCTURAL PROFILE**

Only 16mm or 7mm visible thickness of profile (all 4 sides), compatible with 8 mm thick glass

### **EQUAL LEVELS FOR FIXED AND DOOR**

8mm gap between floor and profiles ensuring even level



# CLARIS SLIDE DOORS

CLARIS SLIDE DOORS creates elegant glass partitions in interior spaces with our clear, tinted and translucent collections.

# **SYSTEM TYPE**

Soft close

# **CONFIGURATIONS**

4 Styles and 7 Combinations of Fixed and Sliding Door Panels

# FRAME FINISH


7 Unique Finishes

# **GLASS FINISH**

40+ Finishes in Clear, Tinted and Translucent Collections








# CLARIS SLIDE DOORS

CLARIS SLIDE DOORS creates elegant glass partitions in interior spaces with our clear, tinted and translucent collections.

# **FRAME FINISH**



<sup>\*</sup>Endless color options available as per requirement



# CLARIS GLASS FINISHES





Have your dream come true. Contact the glass experts now!

- claris\_partitions
- +91 8082 027 775
- shreemanmumbai@gmail.com